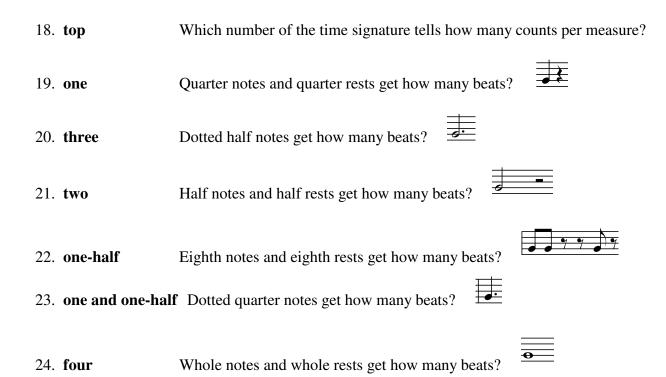


- 1. Place the letter A under the whole note or notes. [Do not simply memorize the letters. Instead, learn what terms the letters stand for. On the actual test paper the letters may be in a different order.]
- 2. Place the letter B under the sixteenth note or notes.
- 3. Place the letter C under the dotted half note or notes.
- 4. Place the letter D under the quarter note or notes.
- 5. Place the letter Q under the dotted quarter note or notes.
- 6. Place the letter F under the eighth note or notes.
- 7. Place the letter G under the half note or notes.
- 8. Place the letter H under the half rest or rests.
- 9. Place the letter I under the quarter rest or rests.
- 10. Place the letter J under the sixteenth rest or rests.
- 11. Place the letter K under the whole rest or rests.
- 12. Place the letter M under the eighth rest or rests.
- 13. Circle the tied notes.

14. double bar line

What means "the section ends"?	

- 15. **measures** or **bars** What do musicians call the space between the bar lines?
- 15B.**measures** or **bars** Give the second answer for #15 if you know it.
- 16. **counts** or **beats** What are the imaginary numbers in each measure?
- 16B.counts or beats Give the second answer for #16 if you know it.
- 17. **time signature** What are the two numbers on top of each other








- 1. Place the letter A under the whole note or notes. [Do not simply memorize the letters. Instead, learn what terms the letters stand for. On the actual test paper the letters may be in a different order.]
- 2. Place the letter B under the sixteenth note or notes.
- 3. Place the letter C under the dotted half note or notes.
- 4. Place the letter D under the quarter note or notes.
- 5. Place the letter Q under the dotted quarter note or notes.
- 6. Place the letter F under the eighth note or notes.
- 7. Place the letter G under the half note or notes.
- 8. Place the letter H under the half rest or rests.
- 9. Place the letter I under the quarter rest or rests.
- 10. Place the letter J under the sixteenth rest or rests.
- 11. Place the letter K under the whole rest or rests.
- 12. Place the letter M under the eighth rest or rests.
- 13. Circle the tied notes.

14. double bar line

What means "the section ends"?	

- 15. **measures** or **bars** What do musicians call the space between the bar lines?
- 15B.**measures** or **bars** Give the second answer for #15 if you know it.
- 16. **counts** or **beats** What are the imaginary numbers in each measure?
- 16B.counts or beats Give the second answer for #16 if you know it.
- 17. **time signature** What are the two numbers on top of each other








- 1. Place the letter A under the whole note or notes. [Do not simply memorize the letters. Instead, learn what terms the letters stand for. On the actual test paper the letters may be in a different order.]
- 2. Place the letter B under the sixteenth note or notes.
- 3. Place the letter C under the dotted half note or notes.
- 4. Place the letter D under the quarter note or notes.
- 5. Place the letter Q under the dotted quarter note or notes.
- 6. Place the letter F under the eighth note or notes.
- 7. Place the letter G under the half note or notes.
- 8. Place the letter H under the half rest or rests.
- 9. Place the letter I under the quarter rest or rests.
- 10. Place the letter J under the sixteenth rest or rests.
- 11. Place the letter K under the whole rest or rests.
- 12. Place the letter M under the eighth rest or rests.
- 13. Circle the tied notes.

14. double bar line

What means "the section ends"?	

- 15. **measures** or **bars** What do musicians call the space between the bar lines?
- 15B.**measures** or **bars** Give the second answer for #15 if you know it.
- 16. **counts** or **beats** What are the imaginary numbers in each measure?
- 16B.counts or beats Give the second answer for #16 if you know it.
- 17. **time signature** What are the two numbers on top of each other








- 1. Place the letter A under the whole note or notes. [Do not simply memorize the letters. Instead, learn what terms the letters stand for. On the actual test paper the letters may be in a different order.]
- 2. Place the letter B under the sixteenth note or notes.
- 3. Place the letter C under the dotted half note or notes.
- 4. Place the letter D under the quarter note or notes.
- 5. Place the letter Q under the dotted quarter note or notes.
- 6. Place the letter F under the eighth note or notes.
- 7. Place the letter G under the half note or notes.
- 8. Place the letter H under the half rest or rests.
- 9. Place the letter I under the quarter rest or rests.
- 10. Place the letter J under the sixteenth rest or rests.
- 11. Place the letter K under the whole rest or rests.
- 12. Place the letter M under the eighth rest or rests.
- 13. Circle the tied notes.

14. double bar line

What means "the section ends"?	

- 15. **measures** or **bars** What do musicians call the space between the bar lines?
- 15B.**measures** or **bars** Give the second answer for #15 if you know it.
- 16. **counts** or **beats** What are the imaginary numbers in each measure?
- 16B.counts or beats Give the second answer for #16 if you know it.
- 17. **time signature** What are the two numbers on top of each other








- 1. Place the letter A under the whole note or notes. [Do not simply memorize the letters. Instead, learn what terms the letters stand for. On the actual test paper the letters may be in a different order.]
- 2. Place the letter B under the sixteenth note or notes.
- 3. Place the letter C under the dotted half note or notes.
- 4. Place the letter D under the quarter note or notes.
- 5. Place the letter Q under the dotted quarter note or notes.
- 6. Place the letter F under the eighth note or notes.
- 7. Place the letter G under the half note or notes.
- 8. Place the letter H under the half rest or rests.
- 9. Place the letter I under the quarter rest or rests.
- 10. Place the letter J under the sixteenth rest or rests.
- 11. Place the letter K under the whole rest or rests.
- 12. Place the letter M under the eighth rest or rests.
- 13. Circle the tied notes.

14. double bar line

What means "the section ends"?	

- 15. **measures** or **bars** What do musicians call the space between the bar lines?
- 15B.**measures** or **bars** Give the second answer for #15 if you know it.
- 16. **counts** or **beats** What are the imaginary numbers in each measure?
- 16B.counts or beats Give the second answer for #16 if you know it.
- 17. **time signature** What are the two numbers on top of each other








- 1. Place the letter A under the whole note or notes. [Do not simply memorize the letters. Instead, learn what terms the letters stand for. On the actual test paper the letters may be in a different order.]
- 2. Place the letter B under the sixteenth note or notes.
- 3. Place the letter C under the dotted half note or notes.
- 4. Place the letter D under the quarter note or notes.
- 5. Place the letter Q under the dotted quarter note or notes.
- 6. Place the letter F under the eighth note or notes.
- 7. Place the letter G under the half note or notes.
- 8. Place the letter H under the half rest or rests.
- 9. Place the letter I under the quarter rest or rests.
- 10. Place the letter J under the sixteenth rest or rests.
- 11. Place the letter K under the whole rest or rests.
- 12. Place the letter M under the eighth rest or rests.
- 13. Circle the tied notes.

14. double bar line

What means "the section ends"?	

- 15. **measures** or **bars** What do musicians call the space between the bar lines?
- 15B.**measures** or **bars** Give the second answer for #15 if you know it.
- 16. **counts** or **beats** What are the imaginary numbers in each measure?
- 16B.counts or beats Give the second answer for #16 if you know it.
- 17. **time signature** What are the two numbers on top of each other







- 1. Place the letter A under the whole note or notes. [Do not simply memorize the letters. Instead, learn what terms the letters stand for. On the actual test paper the letters may be in a different order.]
- 2. Place the letter B under the sixteenth note or notes.
- 3. Place the letter C under the dotted half note or notes.
- 4. Place the letter D under the quarter note or notes.
- 5. Place the letter Q under the dotted quarter note or notes.
- 6. Place the letter F under the eighth note or notes.
- 7. Place the letter G under the half note or notes.
- 8. Place the letter H under the half rest or rests.
- 9. Place the letter I under the quarter rest or rests.
- 10. Place the letter J under the sixteenth rest or rests.
- 11. Place the letter K under the whole rest or rests.
- 12. Place the letter M under the eighth rest or rests.
- 13. Circle the tied notes.

14. double bar line

What means	"the section ends"?	

- 15. **measures** or **bars** What do musicians call the space between the bar lines?
- 15B.**measures** or **bars** Give the second answer for #15 if you know it.
- 16. **counts** or **beats** What are the imaginary numbers in each measure?
- 16B.counts or beats Give the second answer for #16 if you know it.
- 17. **time signature** What are the two numbers on top of each other

